

Using Data to Inform Equity

Capacity-building Webinars for CCAP Dual Enrollment

Welcome



Diane Crum

Education Programs Consultant, High
School Innovations and Initiatives Office
California Department of Education

Agenda

- Welcome
- The Equity Imperative
- Data sources
- Jumpstart The Education Trust-West
- Examples of equity in dual enrollment design
 - LA Valley College MOCHA
- Fin



About CLP

Career Ladders Project promotes equity-minded community college redesign.

We collaborate with colleges and their partners to discover, develop, and disseminate effective practices. Our policy work, research, and direct efforts with colleges lead to system change—and enable more students to attain certificates, degrees, transfers, and career advancement.

CLP Team







Dr. Naomi Castro
Chief Program Officer

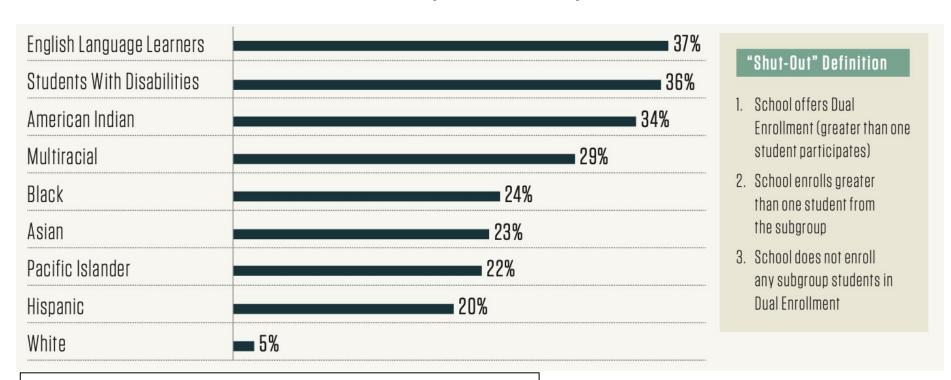
Laurencia Walker
Director

Cristina Sandoval Senior Program Associate

The Equity Imperative

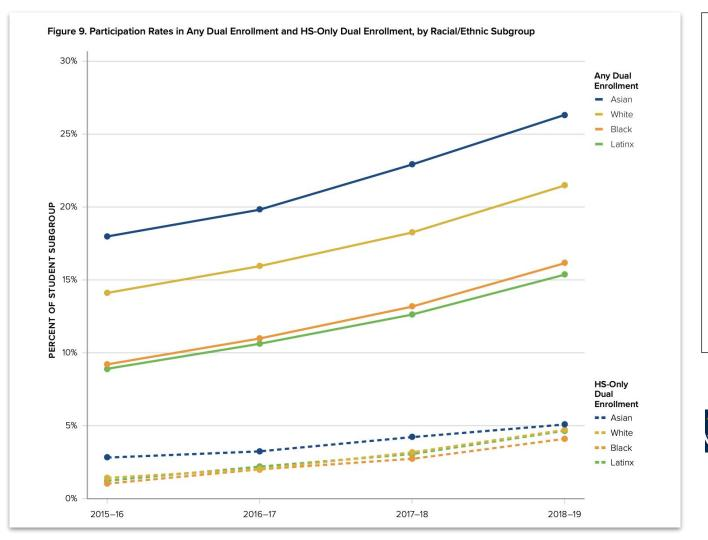
- Dual enrollment participation is increasing both nationally and statewide
- There are still equity gaps
- College and Career Access Pathways (CCAP) Dual Enrollment improves opportunities to reduce equity gaps
- Important to be mindful of various minoritized populations and intersectional identities of students as it to DuE access and success

Percent of U.S. Schools Where Students are Shut Out of Dual Enrollment (2017-18)



<u>UNLOCKING POTENTIAL: A State Policy Roadmap for Equity and Quality in College in High School</u>

<u>Programs for Students With Disabilities (2019) National Alliance for College in High School</u>



High School Only Dual Enrollment Closing Equity Gaps

A Foot in the Door
- UC Davis
Wheelhouse





In addition to being the fastest growing dual enrollment option in the state, CCAP participation is relatively equitable

- **Latino** students comprise **53 percent** of total grade 12 enrollment in California; among CCAP participants, the share of Latino students is five percentage points higher, at **58 percent**.
- Asian students participate in CCAP in roughly equal proportions to their statewide enrollment, while **Black and white students are underrepresented**.
- Fifty-seven percent of CCAP students are female; male students are underrepresented.
- Forty-three percent of CCAP participants are first-generation college











Data Sources

- <u>DataMart</u> live demo
- <u>DataQuest</u> live demo
- All sorts of other awesome data!
 - Fresno K16 Collaborative Dashboard
 - El Camino College Dashboard

Guest Speakers



Camille Medrano
Senior Associate, Educator
Engagement
Education Trust—West



Sesen Perrilliat
Higher Education Policy Analyst
The Education Trust—West

JUMPSTART Research Report and Data Tool

- Overview of CA's dual enrollment landscape
- **Analysis of Black, Latinx, and Native** American student participation data in dual enrollment within CA's 72 **Community College Districts***
- Goal setting guidance and recommendations



Native Students



In-depth data from the report

bit.ly/JS Report22

Data Dive: Jumpstart Mapping Tool

- 1. Participation Score: measures the extent to which the proportion of dual enrollment participants that identify with a given racial/ethnic group reflects the proportion of high school students in the same group
- 2. Equity Rating: identifies how equitable a given CCD's dual enrollment participation is for a given racial/ethnic group
- 3. Representation Goal: reflects estimates of the number of additional students in each of the three racial/ethnic student groups that CCDs would need to enroll in dual enrollment courses in order to achieve full racial/ethnic representation



Equity Rating	Participation Score			
High Representation	100-90%			
Moderate Representation	89.9-70%			
Low Representation	<69.9%			

Data Dive: Jumpstart Mapping Tool

Example: Latinx Student Participation - Citrus Community College District

When hovering the cursor over the district, the three metrics appear. The map indicates that Citrus CCD has the following Map Elements:

- Participation Score: 97%
- **Equity Rating:** High Representation
- Representation Goal: 13 students



bit.ly/jumpstartmapDE

bit.ly/jumpstartmapDE

LIVE DEMO



Data Dive: Jumpstart Mapping Tool

- Use the mapping tool to identify data for your local Community College District
- Explore data for each student group:
 Black, Latinx, and Native American
- Identify the three metrics:
 Participation Score, Equity Rating,
 Representation Goal



Guest Speakers



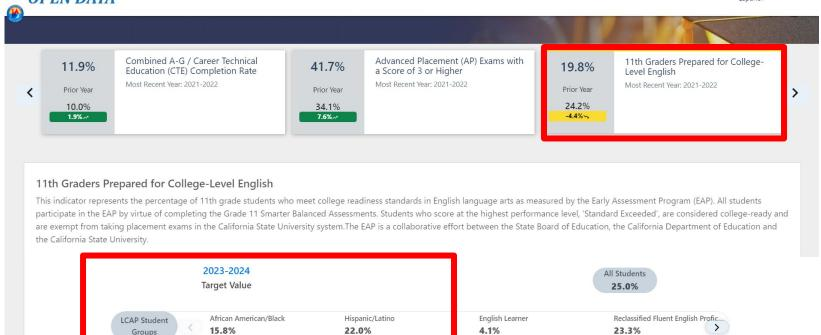
Brandon Hildreth
Academic Dean of Adult Education, Workforce
Development and Dual Enrollment
Los Angeles Valley College



LASIF DUAL ENROLLMENT BROADEN GRANT

What is MOCHA?

- Three-year grant-funded project College Community Foundation's Los Angeles Scholarship Investment Fund (\$120,000)
- MOCHA is a learning community aimed at increasing college access and success among men of color (MOC) at LAVC – strategies priorities for Black and Hispanic college men.
- MOCHA uses dual enrollment, guided pathways, first-year experience, and identity-based services to help MOC to help improve success and first-year completion rates in Transfer-level math and English, sense of belonging, and college navigation.
- Cohort-model (Three cohorts of 40 participants serving 120 students)
- The project's community-learning approach and high-touch engagement between faculty and staff mentors and students will help foster a shared commitment to success and a sense of belonging at LAVC among program participants.



OPEN DATA



11th Graders Prepared for College-Level Mathematics

This indicator represents the percentage of 11th grade students who meet college readiness standards in math as measured by the Early Assessment Program (EAP). All students participate in the EAP by virtue of completing the Grade 11 Smarter Balanced Assessments. Students who score at the highest performance level, 'Standard Exceeded', are considered college-ready and are exempt from taking placement exams in the California State University system. The EAP is a collaborative effort between the State Board of Education, the California Department of Education and the California State University.

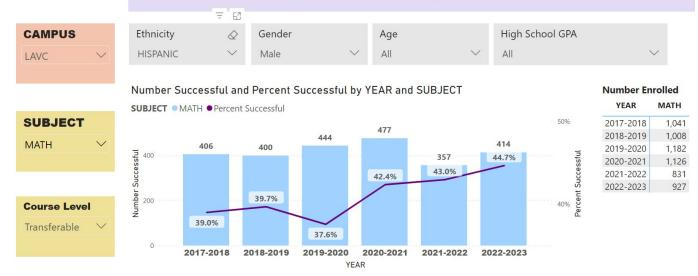


Successful Completions (C or better) by Year, Discipline and Course Level





Successful Completions (C or better) by Year, Discipline and Course Level



Active Selections									
Campus	Subject	Course Level	Ethnicity	Gender	Age	High School GPA			
LAVC	MATH	Transferable	HISPANIC	Male	No Selection	No Selection			

LAUSD High School	Black %	Hispanic %	11th Graders Prepared for College ENG	College
Amelia Earhart Continuation School	2.80%	93.00%	0%	2.80%
East Valley Senior High School	3.60%	89.40%	6.40%	0%
Independence Continuation School	3.90%	90.90%	0%	0%
Ulysses S. Grant Senior High School	2.90%	57.50%	21.40%	7.20%
Van Nuys Senior High School	3.60%	67.50%	27.40%	15.20%
Will Rogers Continuation School	2.40%	92.10%	1.60%	0%

Strengthening Student Success Conference Post Conference













SAVE THE DATE!

Announcing the 2nd Annual California Dual Enrollment Equity Conference

Feb. 20-23, 2024

February 20th (Optional)

- Pre-Conference Sessions
- Welcome Reception

February 21st & 22nd

 Two FULL Conference Days with Keynote Speakers, Panels, and Breakout Sessions

February 23rd (Optional)

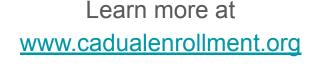
High School Site Visits

WE ARE LOOKING FOR SPONSORS!
HTTPS://CADUALENROLLMENT.ORG/EQUITY-CONFERENCE/

CALIFORNIA ENROLLMENT EOUITY

CONFERENCE

Long Beach, California



Join CADEP for updates on the CA Dual Enrollment Equity
Conference, and more!







Thank you!

NCastro@careerladdersproject.org LWalker@careerladdersproject.org

